

How do I identify an online proctor for the online testing?

Let's start with some tips for testing first!

- 1. Please remember HOSA advisors should not be online proctors. Select someone else to help you out.
- 2. Students testing in the same event should all test on the same day for test security and fairness to all in the same event.
- 3. All team members for team events should test at the same time.

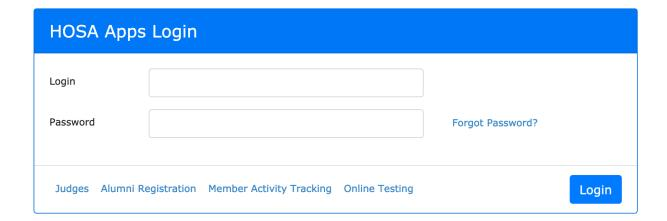
Next page for instructions to identify proctors.

Login (https://apps.hosa.org/)

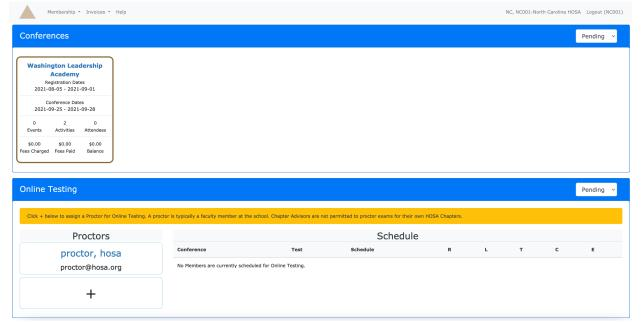
Welcome to HOSA Apps

If you are Proctoring a Test or Taking a Test, please continue to HOSA's Online Testing System.

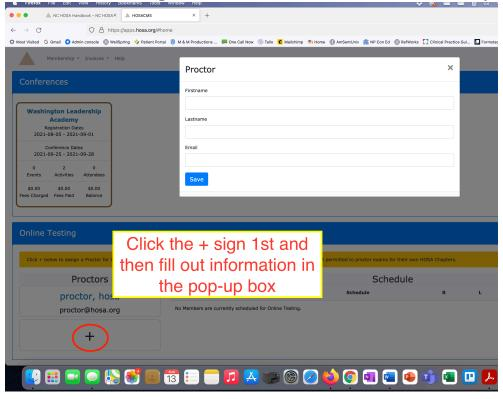
All other users may sign in below to access HOSA's Membership and Conference Management Services.



Scroll to the bottom of the page to "Online Testing"



Click on the + sign and fill out the information requested



Your proctors will then show up in a list down the left side of the screen

